

TECHNICAL DATASHEET

180W Adapter

FSP180-AxxN3 Series



FSP180-AxxN3 Series

FEATURES

- · Certified IEC 62368-1 & CB 60950-1
- · Meet USA EISA 2007
- · Meet Energy Efficiency DOE Level VI
- Meet Code of Conduct Version 5 Tier 2
- · High Reliability
- · Low Profile
- · Over Current Protection
- · Over Temperature Protection
- · Over Voltage Protection
- · With PFC Circuit

SAFETY STANDARD APPROVAL











DESCRIPTION

This product is an 180 watts AC to DC adapter intended for use in IPC systems, embedded systems, printers, monitors, POS systems and PoE application, that have a high wattage demands. This adapter operates at 90 to 264 VAC input voltage. The unit meets CISPR32 EN55032 CLASS B, EN55024 and FCC PART 15B Class B emission limits, and is designed for ITE application.

INPUT SPECIFICATIONS

90-264 VAC Input voltage: Input frequency: 47-63 Hz

100Vac, 240Vac / full load \leq 1.2A Input current: 115Vac , 230Vac ≦ 0.5W 264Vac / 50Hz ≦ 0.25mA No load power consumption Touch current:

OUTPUT SPECIFICATIONS

Output voltage/current: See rating chare

Total output power: 180W

Protection: Over voltage: The adapter will enter into shut down

that means no output while over voltage happened at output terminal that caused by internal fault, the output trip voltage shall not exceed 19/29/35/66* volts. That will be return to normal state by AC

reset

When an internal fault occurs, or an Short circuit & Over current:

external fault is applied to the power supply, such that an overload or short circuit is applied to the output, the power supply shall shut down and enter

auto-recovery mode.

Over temperature: The power supply will enter into shut down while the abnormal thermal rise

occurs. That will be return to normal state by AC reset.

Set at 60Vac~70Vac

Brown-out Environment

Working TEMP. 0~70°C (> 40°C de-rating)

Storage TEMP. -20~+80°C

Working Humidity 20~80% RH non-condensing Storage Humidity 10~90% RH non-condensing

INPUT SPECIFICATIONS

115Vac, 230Vac / full load ≥ 0.9 Power factor:

Provisions for adding harmonic reduction per EN

61000-3-2 must be present.

Efficiency: See rating chart Power turn-on time At 100Vac / full load, output voltage shall remain

Hold-up time:

regulation ≦ 3Sec At 100Vac or 240Vac / full load, output voltage shall Inrush current:

remain regulation ≥10ms

100Vac, 240Vac / full load, Shall be less than the rating of adapter critical component (including rectifiers, fuse

surge and current limiting device)

Operating altitude: Withstand voltage: 5000 meters above sea level

Between AC input and secondary applied DC 4242V,test time 1 minute, cut off current shall be less than 10mA MTBF:

100Vac, 240Vac / full load, 300,000 hours at 25°C,

standard SR332

EMC Performance:

EN55032 Class B conducted, class B radiated **FCC** Class B conducted, class B radiated Class B conducted, class B radiated VCCI

EN61000-3-2 Meet class D EN61000-3-3 Meet regulation

EN61000-4-2 Air discharge: ±15 KV,contact discharge: ±8KV, meet

criterion A

EN61000-4-3 80 ~1000 MHz,3V/m,80% AM(1kHz), meet criterion A EN61000-4-4 Impulse: ±1kV applied to L,N,meet criterion A EN61000-4-5 ±1kV applied differential mode, ±2kV applied common

EN61000-4-6 mode, meet criterion A

EN61000-4-8 0.15 ~ 80 MHz,3Vrms,80% AM(1kHz),meet criterion A

EN61000-4-11 50 Hz or 60Hz,1A/m,meet criterion A

Voltage Dips

>95% reduction for 0.5 period, meet criterion B 30% reduction for 25 period, meet criterion C

Voltage Interruptions

Power de-rating:

>95% reduction for 250 period,meet criterion C 100Vac or 240Vac, 0°C to 40°C, 100% load, 50°C, 85% load, 60°C, 70% load, 70°C, 55% load (Shall be less than the rating of adapter critical component, follow FSP

specification (adapter))

Notes

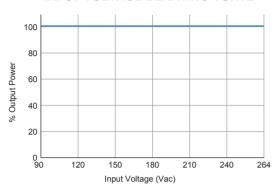
^{*}Volts express by order of 120-AHxN3/ ABxN3/ AAxN3 / AExN3/ AWxN3



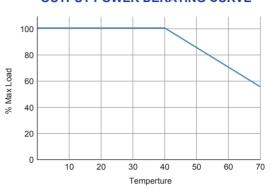
TECHNICAL DATASHEET

180W Adapter FSP180-AxxN3 Series

INPUT VOLTAGE DERATING CURVE



OUTPUT POWER DERATING CURVE



OUTPUT VOLTAGE/CURRENT RATING CHART

Model	Output Voltage	Output Current	AC Inlet	Efficiency		Over Voltage
				DOE(Level VI)	CoC V5 (Tier 2)	Protection
FSP180-AHAN3	12V	15A	C14	≥88%	≧89%	19 Volts
FSP180-AHBN3	12V	15A	C6			
FSP180-AJAN3	19.5V	9.23A	C14			29 Volts
FSP180-AJBN3	19.5V	9.23A	C6			
FSP180-AAAN3	24V	7.5A	C14			35 Volts
FSP180-AABN3	24V	7.5A	C6			
FSP180-AWAN3	54V	3.34A	C14			66 Volts
FSP180-AWBN3	54V	3.34A	C6			

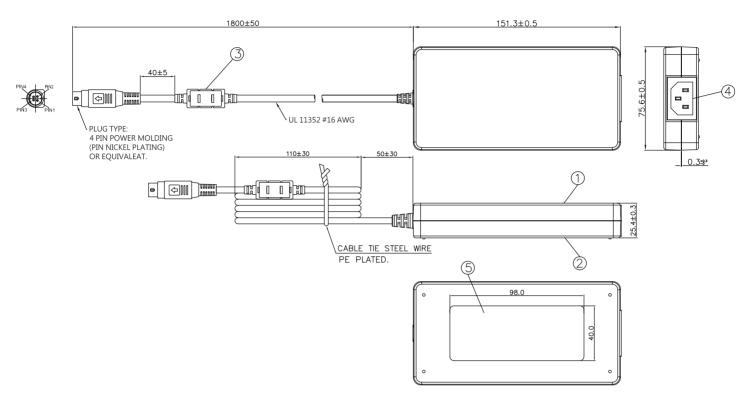


180W Adapter

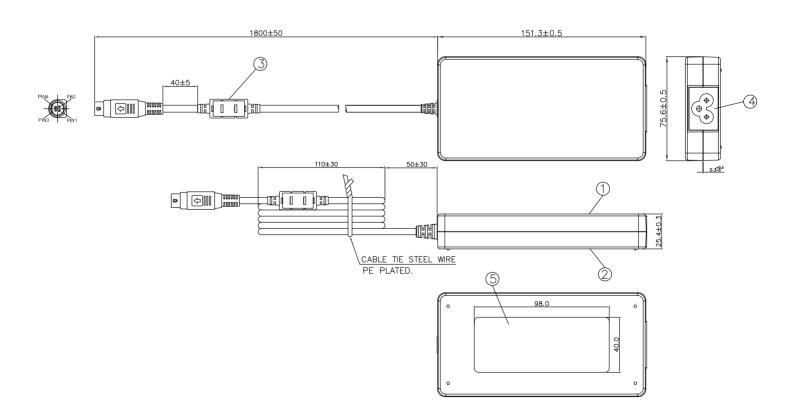
FSP180-AxxN3 Series

MECHANICAL SPECIFICATIONS

FSP180-AxAN3



FSP180-AxBN3



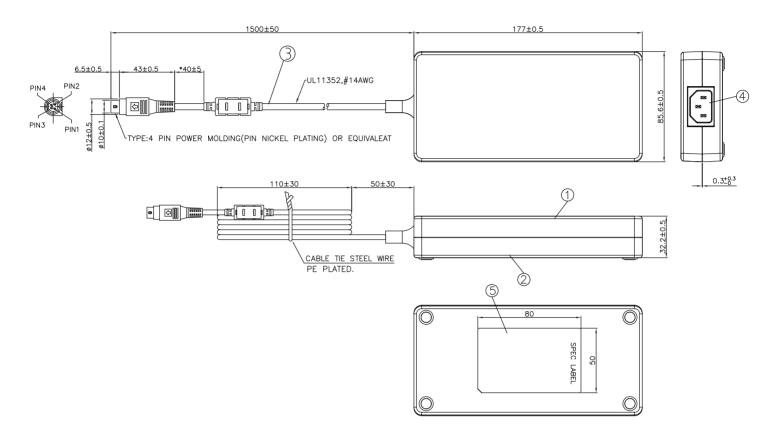


TECHNICAL DATASHEET

180W Adapter FSP180-AxxN3 Series

MECHANICAL SPECIFICATIONS

FSP180-AHAN3

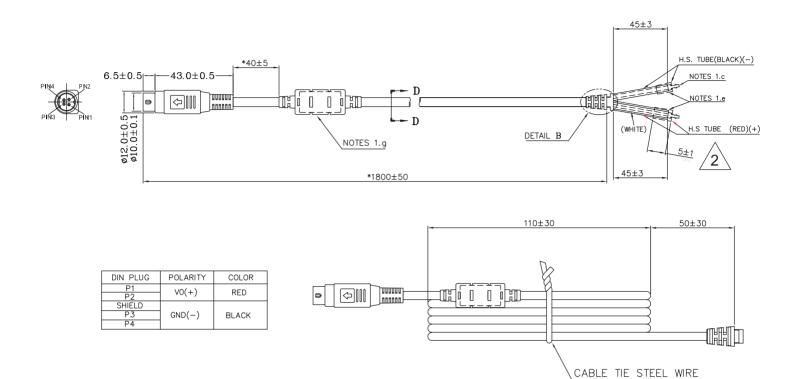




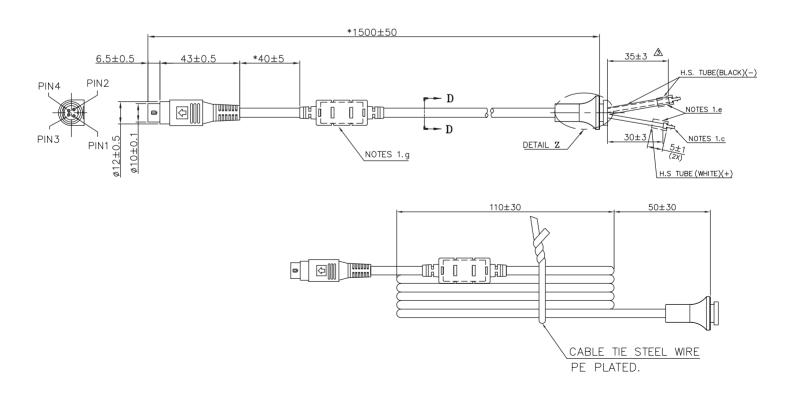
180W Adapter

FSP180-AxxN3 Series

CONNECTOR SPECIFICATIONS



FSP180-AHAN3



PE PLATED.