

1W, Fixed input voltage, isolated & unregulated single output



FEATURES

- Operating temperature range: -40°C to +85°C
- High power density
- Compact DIP package
- Isolation voltage: 1.5K VDC
- Meet automobile electronic standard:
 EMC specifications requirements
- No external component required
- International standard pin-out

B0550LD-1WR2 & B0560LD-1WR2 are specially designed for applications where an isolated voltage is required in a distributed power supply system. They are suitable for:

1. Where the voltage of the input power supply is stable (voltage variation: ±10%Vin);

** Supply voltage must be discontinued at the end of short circuit duration.

- 2. Where isolation between input and output is necessary (isolation voltage \leq 1500VDC);
- 3. Where the output voltage regulation is not strictly required;
- 4. Typical application: digit circuit, normal low-frequency artificial circuit, data switching circuit and battery management system (BMS) with balance control scheme of power supply circuit condition, etc.

Selection Guide					
	Input Voltage (VDC)	Output		Efficiency	Max.
Part No.	Nominal (Range)	Output Voltage (VDC)	Output Current (mA) (Max./Min.)	(%,Min./Typ.) @ Full Load	Capacitive Load(µF)
B0550LD-1WR2	5	50	20/2	75/79	10
B0560LD-1WR2	(4.5-5.5)	60	17/2	73/77	10

Input Specifications					
Item	Operating Conditions	Min.	Тур.	Max.	Unit
Input Current (full load / no-load)			50/260	75/	mA
Reflected Ripple Current			100		mA
Surge Voltage (1sec. max.)		-0.7		9	VDC
Input Filter		Filter capacitor			
Hot Plug		Unavailable			

Output Specifications					
Item	Operating Conditions	Min.	Тур.	Max.	Unit
Output Voltage Accuracy	Output Voltage Accuracy See tolerance envelope curve (Fig. 1)			Fig. 1)	
Line Regulation	Input voltage change: ±1%			±1.2	
Load Regulation	10%-100% load			15	%
Ripple & Noise*	20MHz bandwidth		60	200	mVp-p
Temperature Drift Coefficient	100% load			±0.03	%/℃
Short Circuit Protection**		-		1	S
Note: *Ripple and noise tested with	"parallel cable" method, please see DC-DC Converter Applica	tion Notes for sp	pecific operation	on methods.	

General Specifications					
Item	Operating Conditions Min. Typ.		Тур.	Max.	Unit
Insulation Voltage	Input-output, with the test time of 1 minute and the leak current lower than 1mA	1500			VDC
Insulation Resistance	Input-output, insulation voltage 500VDC	1000			$\mathbf{M} \Omega$
Isolation Capacitance	Input-output, 100KHz/0.1V		10		рF
Operating Temperature	Derating if the temperature \geqslant 85°C (see Fig. 2)	-40		85	$^{\circ}\!\mathbb{C}$

MORNSUN®

MORNSUN GUANGZHOU SCIENCE & TECHNOLOGY CO.,LTD.

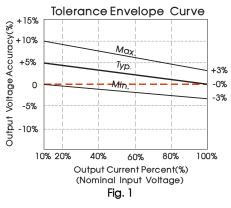


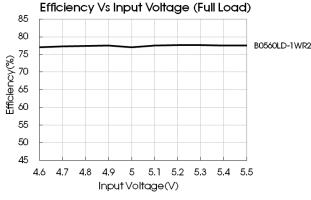
Storage Temperature		-55		125	
Casing Temperature Rise	Ta=25℃		25	-	°C
Pin Welding Resistance Temperature	Welding spot is 1.5mm away from the casing, 10 seconds	-		300	
Storage Humidity	Non-condensing			95	%RH
Switching Frequency	100% load, nominal input voltage		200		KHz
MTBF	MIL-HDBK-217F@25℃	3500		_	K hours

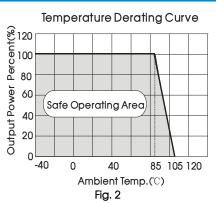
Physical Specifications		
Casing Material	Black flame-retardant and heat-resistant plastic (UL94 V-0)	
Dimensions	20.32*10.16*8.20mm	
Weight	2.8g(Typ.)	
Cooling Method	Free air convection	

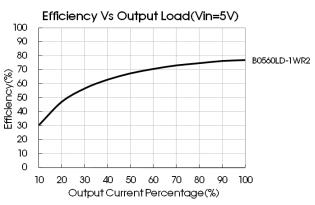
EMC Specifications		
EMI	CE	CISPR25 CLASS 3 (see Fig. 4 for recommended circuit)
EIVII	RE	CISPR25 CLASS 3 (see Fig. 4 for recommended circuit)
EMS	ESD	ISO 10605 Contact ±8KV perf. Criteria B

Product Characteristic Curve





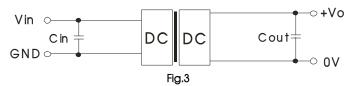




Design Reference

1. Typical application

If it is required to further reduce input and output ripple, a filter capacitor can be connected to the input and output terminals, see Fig.3. Moreover, choosing suitable filter capacitor is very important, start-up problems may be caused by too large capacitance. To ensured the modules running well, the recommended capacitive load values as shown in Table 1.



Recommended capacitive load value table (Table 1)

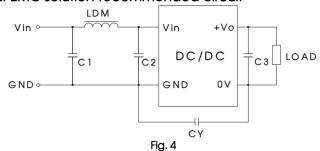
Vin	Cin	Single	Cout
(VDC)	(µF)	Vout(VDC)	(µF)
5	4.7	50/60	10

MORNSUN®

MORNSUN GUANGZHOU SCIENCE & TECHNOLOGY CO.,LTD.



2. EMC solution-recommended circuit



Input	voltage (VDC)	5
C1	4.7µF /25V	
	C2	100pF/50V
EMI	C3	Refer to the Cout in Fig.3
	LDM	6.8µH
	CY	100pF/2000V

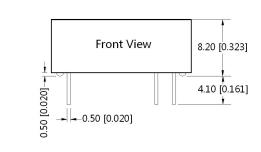
3. Output load requirements

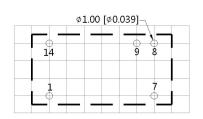
In order to ensure the converter can work reliably with high efficiency, the minimum load should not less than 10% rated load when it is used. If the needed power is indeed small, please parallel a resistor on the output side (The sum of the efficient power and resistor consumption power is not less than 10%).

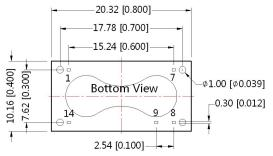
4. For more information please find the application notes on www.mornsun-power.com

Dimensions and Recommended Layout









Note: Grid 2.54*2.54mm

Pin-Out		
Pin	Function	
1	GND	
7	NC	
8	0V	
9	+Vo	
14	Vin	

NC:Not available for electrical connection.

Note: Unit:mm[inch]

Pin section tolerances :±0.10[±0.004] General tolerances:±0.25[±0.010]



Notes:

- Packing information please refer to Product Packing Information which can be downloaded from www.mornsun-power.com. Packing bag number: 58200009;
- 2. If the product is not operated within the required load range, the product performance cannot be guaranteed to comply with all parameters in the datasheet;
- 3. The maximum capacitive load offered were tested at input voltage range and full load;
- 4. Unless otherwise specified, parameters in this datasheet were measured under the conditions of Ta=25°C, humidity<75%RH with nominal input voltage and rated output load;
- 5. All index testing methods in this datasheet are based on our Company's corporate standards;
- 6. We can provide product customization service, please contact our technicians directly for specific information;
- 7. Specifications are subject to change without prior notice.

MORNSUN Guangzhou Science & Technology Co., Ltd.

Address: No. 5, Kehui St. 1, Kehui Development Center, Science Ave., Guangzhou Science City, Luogang District, Guangzhou, P. R. China Tel: 86-20-38601850-8801 Fax: 86-20-38601272 E-mail: info@mornsun.cn

MORNSUN®

MORNSUN GUANGZHOU SCIENCE & TECHNOLOGY CO.,LTD.