3W/5W, AC-DC converter



FEATURES

- Universal Input: 85 264VAC/100 370VDC
- Operating temperature range: -40° to +70°
- High isolation voltage up to 4K VAC
- Regulated output, Low ripple & noise
- Output short circuit, over-current, over-voltage protection
- High efficiency, high reliability
- Plastic case, meets UL94V-0
- EMI performance meets CISPR32 / EN55032 CLASS B
- Meets IEC62368, UL62368, EN62368 standards (Pending)

LDE03/05-20BxxW Series--- a compact size power converter offered by Mornsun. It features universal input voltage, taking both DC and AC input voltage, low power consumption, high reliability, safer isolation.

Note: Please refer to Design Reference when module being used in a bad EMC environment.

Selection Guide								
Certification	Model	Output Power	Nominal Output Voltage and Current (Vo/lo)	Efficiency (230VAC/%, Typ.)	Max. Capacitive Load (uF)			
	LDE03-20B03W	2.3W	3.3V/700mA	66	6000			
	LDE03-20B05W		5V/600mA	74	6000			
	LDE03-20B09W		9V/330mA	75	1500			
	LDE03-20B12W	3W	12V/250mA	77	1500			
	LDE03-20B15W		15V/200mA	77	1000			
UL/CE/CB	LDE03-20B24W		24V/125mA	78	330			
(Pending)	LDE05-20B03W	3.3W	3.3V/1000mA	68	5000			
	LDE05-20B05W		5V/1000mA	75	5000			
	LDE05-20B09W		9V/560mA	77	1200			
	LDE05-20B12W	5W	12V/420mA	79	1200			
	LDE05-20B15W		15V/330mA	79	1000			
	LDE05-20B24W		24V/210mA	81	330			

Input Specifications							
Item	Operating C	onditions	Min.	Тур.	Max.	Unit	
Input Voltage Range	AC input		85		264	VAC	
input voltage kange	DC input		100		370	VDC	
Input frequency			47		63	Hz	
	LDE03	115VAC			80	mA	
I I		230VAC			45		
Input current	LDE05	115VAC			130		
		230VAC			70		
	115VAC			10			
Inrush current	230VAC	230VAC		20		Α	
Leakage current			(0.1mA RMS typ. 230VAC/50Hz			
Recommended External Input Fuse		1A/250V, slow fusing, necessary			ry		
Hot Plug				Unav	ailable		

Output Specifications					
Item	Operating Conditions	Min.	Тур.	Max.	Unit
Output Voltage Accuracy	3.3V output		±3		
	Others		±2		o/
Line Regulation	Full load		±0.5		%
Load Regulation	0%-100% load		±1		

MORNSUN®

MORNSUN GUANGZHOU SCIENCE & TECHNOLOGY CO.,LTD.

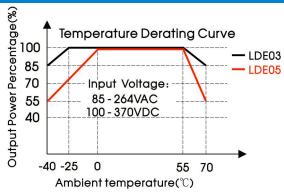
Ripple & Noise*	20MHz band		50	100	mV		
Temperature Drift Coefficient			-	±0.02	-	%/°C	
Short Circuit Protection				Continuous,	self-recovery		
	LDE03			≥150% lo s	elf-recovery		
Over-current Protection	LDE05		≥120% lo self-recovery				
0	3.3/5VDC output		≤7.5VDC				
Over-voltage Protection	9VDC output		≤15VDC				
0	12/15VDC output		≤20VDC				
Over-voltage Protection	24VDC output		≤30VDC				
Min. Load			0	_	-	%	
	I DE03	115VAC input	-	10	-		
D ((1) 1) T	LDE03	230VAC input		60			
Power-off Holding Time	I DEOF	115VAC input		5		ms	
	LDE05 230VAC input			50		1	

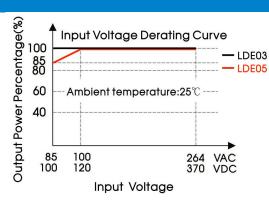
General Specific	cations						
Item		Operating Conditions		Min.	Тур.	Max.	Unit
Isolation Voltage	Input-output	Test time: 1mi	n	4000			VAC
Operating Temperature				-40		+70	°C
Storage Temperature				-40		+105	
Storage Humidity						95	%RH
Wolding Tomporgturo		Wave-soldering	ng	260 ± 5°C; time: 5 - 10s			
welaing lemperature	Welding Temperature		Manual-welding		360 ± 10°C; time: 3 - 5s		
Switching Frequency					100		kHz
		LDE03	-40°C to -25°C	1.0			W 100
			+55°C to +70°C	1.0		_	
Power Derating		LDF0E	-40°C to 0°C	1.13			%/°C
		LDE05	+55°C to +70°C	3.0		-	
		LDE05	85 - 100VAC	1.0			%/VAC
Safety Standard				IEC62368,EN62368,UL62368			
Safety Certification				IEC62368,EN62368,UL62368 (Pending)			
Safety Class		CLASS II					
MTBF				MIL-HDBK-21	7F@25°C > 300	,000 h	

Physical Specifications	
Casing Material	Black flame-retardant and heat-resistant plastic (UL94V-0)
Package Dimensions	37.00*24.50*18.00 mm
Weight	25g(Typ.)
Cooling method	Free air convection

EMC	Specifications			
	CE	CISPR32/EN55032	CLASS A	
EMI	CE	CISPR32/EN55032	CLASS B (See Fig. 2 for recommended circuit)	
EIVII	DE	CISPR32/EN55032	CLASS A	
	RE	CISPR32/EN55032	CLASS B (See Fig. 2 for recommended circuit)	
	ESD	IEC/EN61000-4-2	Contact ±6 KV/Air ±8 KV	perf. Criteria B
	RS	IEC/EN61000-4-3	10V/m	perf. Criteria A
	FFF	IEC/EN61000-4-4	± 2KV (See Fig. 1 for typical application circuit)	perf. Criteria B
	EFT	IEC/EN61000-4-4	± 4KV (See Fig. 2 for recommended circuit)	perf. Criteria B
EMS		IEC/EN61000-4-5	line to line ±1 KV (See Fig. 1 for typical application circuit)	perf. Criteria B
LIVIO	Surge	IEC/EN61000-4-5	line to line ±2 KV/line to ground ±4 KV (See Fig. 2 for recommended circuit)	perf. Criteria B
	CS	IEC/EN61000-4-6	10Vr.m.s	perf. Criteria A
	Voltage dips, short interruptions and voltage variations immunity	IEC/EN61000-4-11	0%,70%	perf. Criteria B

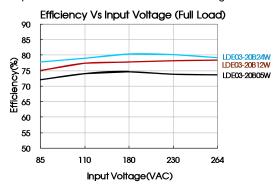
Product Characteristic Curve

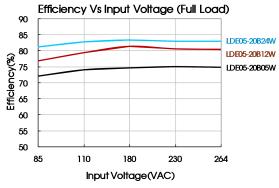


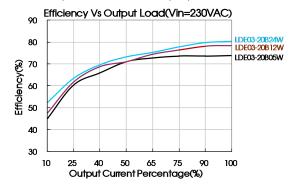


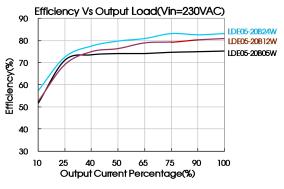
Note: ①When input 85-100VAC/100-120VDC, it need to be voltage derated on basis of temperature derating;

©This product is suitable for use in natural air cooling environments, if in a closed environment, please contact our company's FAE.









Design Reference

1. Typical application circuit

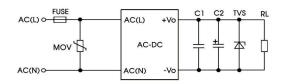


Fig. 1: Typical application circuit

Model	C1(µF)	C2(µF)	FUSE	MOV	TVS tube
LDE03/05-20B03W		150	1A/250V,	C1 41/250	SMBJ7.0A
LDE03/05-20B05W	1	150			SMBJ7.0A
LDE03/05-20B09W		120			SMBJ12A
LDE03/05-20B12W		120	slow fusing, necessary	S14K350	SMBJ20A
LDE03/05-20B15W		120	riecessary		SMBJ20A
LDE03/05-20B24W		68			SMBJ30A

Note:

Output filtering capacitor C2 is electrolytic capacitor, it is recommended to apply electrolytic capacitor with high frequency and low resistance. For capacitance and current of capacitor please refer to manufacture's datasheet. Capacitor voltage reduced to at least 80%. C1 is ceramic capacitor, which is used to filter high-frequency noise. TVS is a recommended component to protect post-circuits if converter fails.

2. EMC solution-recommended circuit

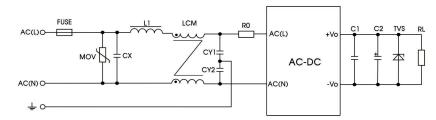
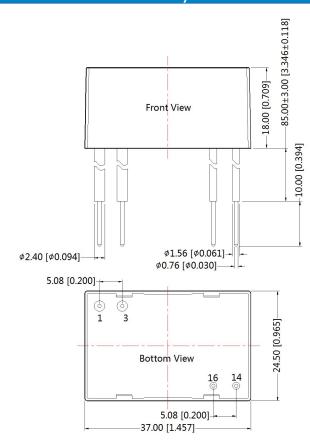


Fig 2: EMC application circuit with higher requirements

Element model	Recommended value
MOV	\$14K350
CX	0.1µF/275VAC
L1	330uH/2.0A
LCM	10mH - 30mH,recommended to use MORNSUN's FL2D-Z5-103
CY1	1nF/400VAC
CY2	1nF/400VAC
FUSE	2A/250V, slow fusing, necessary
R0	33 Ω /3W

3. For more information please find the application note on www.mornsun-power.com

Dimensions and Recommended Layout





Pin-Out						
Pin	Wire Type	Function				
1 brown	UL-1015 AWG22	AC(L)				
3 blue	UL-1015 AWG22	AC(N)				
14 black	UL-1430 AWG22	-Vo				
16 red	UL-1430 AWG22	+Vo				

Note:

Unit :mm[inch]

Wire diameter tolerances: $\pm 0.30[\pm 0.012]$ General tolerances: $\pm 0.50[\pm 0.020]$

Note:

- Packing information please refer to Product Packing Information which can be downloaded from <u>www.mornsun-power.com</u>. Packing bag number: 58200051;
- 2. Unless otherwise specified, parameters in this datasheet were measured under the conditions of Ta=25 °C , humidity<75% with nominal input voltage and rated output load;
- 3. All index testing methods in this datasheet are based on our Company's corporate standards;
- 4. We can provide product customization service, please contact our technicians directly for specific information;
- 5. Products are related to laws and regulations: see "Features" and "EMC";
- 6. Our products shall be classified according to ISO14001 and related environmental laws and regulations, and shall be handled by qualified units.

Mornsun Guangzhou Science & Technology Co., Ltd.

Address: No. 5, Kehui St. 1, Kehui Development Center, Science Ave., Guangzhou Science City, Luogang District, Guangzhou, P. R. China Tel: 86-20-38601850-8801 Fax: 86-20-38601272 E-mail: info@mornsun.cn